

Key Facts

2007/08



## Key Facts 2007/08

The Council is continuing to work hard to meet its commitments to the people of Birmingham – to provide high quality, cost effective services and to make Birmingham a city second to none. In the Council Plan for 2007 – 2010 we say what we want to achieve. With strategic partners and local communities we want all Birmingham residents to:

- succeed economically benefiting from education, training, jobs and investment;
- stay safe living in clean, green and safe communities;
- be healthy enjoying long and healthy lives
- enjoy a high quality of life benefiting from good housing and renowned cultural and leisure opportunities
- make a contribution valuing one another and playing an active part in the community.

This Key Facts card has been produced to show, at a glance, the financial resources involved in achieving the Council's aims and other key statistics.

#### Key Points of the 2007/08 Budget

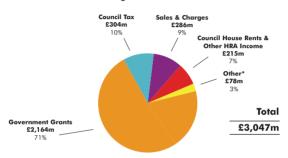
- over £14 million to continue improving adult services;
- £5 million extra to meet the needs of looked after children and those children and young people at risk;
- progressing a 15 year programme to see all of Birmingham's secondary schools rebuilt or refurbished;
- £436 million spending on housing in Birmingham over the next three years;
- £7 million extra to continue making Birmingham cleaner, areener and safer;
- efficiency programme savings of £43 million in 2007/08;
- £56 million on regeneration across the city over the next three years;
- a £1.25 million fund created for improving services in constituencies;
- council tax rise of 1.9% for our own services (2.13% when police and fire services are added in).

## Key Facts 2007/08

# Revenue Expenditure

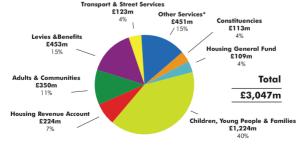
Revenue expenditure involves spending on the day to day running costs of the Council e.g. employees, premises, supplies and services.

#### Where the Money Comes From - 2007/08



\*Other: Rents £54m; Other Grants & Contributions £24m

### Where the Money is Spent - 2007/08

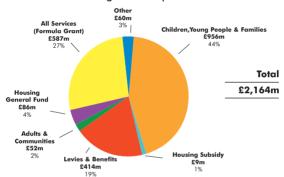


"Leoder's (sext. levies) £132m; Deputy Leoder's (sext. benefits) £82m; Regeneration £72m; Leisure, Sport & Culture £60m; Local Services & Community Sofaty £54m; Regulatory Committees £33m; Courcil Business Management £9m; Equolifies & Human Resources £4m; Contingencies £7m; Contribution to Reserves £1m; Centrally Held Sorvings £7m; Copital Accounting Adjustment £14m].

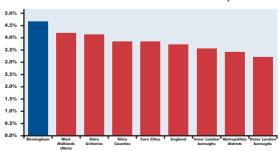
### Government Grants

Birmingham receives two main types of grant from the government: Specific Grants which have to be spent on particular service areas and Formula Grant, based on a calculation of the Council's needs and resources, which can be spent on any services as decided by the Council (except council housing).

#### Where the grants are spent - 2007/08



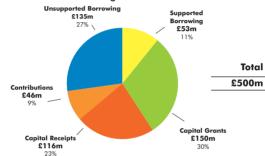
Comparison of local and other class of authorities' increases in 2007/08 Formula Grant from 2006/07 adjusted



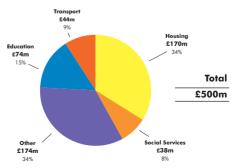
# Capital Expenditure

Capital expenditure relates to expenditure of a long-term nature (paid for over more than 1 year), where assets are purchased, constructed or improved by the authority e.g. land and buildings.

#### Where the Money Comes From - 2007/08

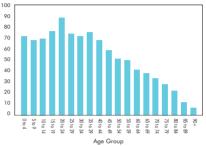


### Where the Money Is Spent - 2007/08

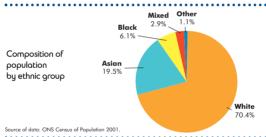


# **Population**




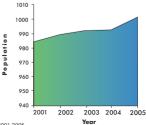


Source of data: ONS Population mid-year estimates 2005.



#### Change in Birmingham's population over last 5 years





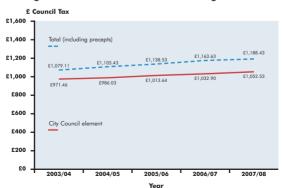


### Council Tax

The table below shows the components of total Council Tax for each Band AR-H for 2006/07, split by the City Council, Police and Fire & Rescue elements.

BAND	City Council	Fire & Rescue Authority	Police Authority £	Total £
А	701.69	29.62	60.98	792.29
В	818.63	34.56	71.14	924.33
С	935.58	39.49	81.31	1,056.38
D	1,052.53	44.43	91.47	1,188.43
E	1,286.43	54.30	111.80	1,452.53
F	1,520.31	64.18	132.13	1,716.62
G	1,754.22	74.05	152.45	1,980.72
н	2,105.06	88.86	182.94	2,376.86

#### Changes in Band D Council Tax over last 5 years



# Key Facts 2007/08

The statistics below give an overview of the type and scale of services provided by the City Council in 2007/08.

- 174,158 pupils taught in 426 schools
- 13,633,248 school meals prepared by the in-house provider
- 65,267 Council houses maintained by the Council
- · 5,956,450 visits to leisure facilities
- · 4,427,000 visits to libraries
- · 591,943 museum and art gallery attendances
- · 2,675 hectares of parks maintained
- 465,000 tonnes of domestic waste collected
- 69,000 tonnes of trade waste collected
- 167,000 collections of bulky household waste
- 32,000 tonnes of recyclable paper waste collected
- · 2,475 kilometres of road maintained
- 3,500,000 hours of home care provided
- 800,000 service responses dealt with at neighbourhood offices
- 7,800 planning applications handled

If you have any comments on this Key Facts card or would like a copy of Birmingham City Council's Budget Book 2007/08 please contact:

Chris Whitehall, Senior Accountant, Financial Planning, Birmingham City Council, The Council House, Birmingham B1 1BB. Tel: 0121 303 3107.

Email: Chris\_Whitehall@birmingham.gov.uk
or visit our website at: www.birmingham.gov.uk/budget

