BIRMINGHAM CASTLE VALE



WORKING TOWARDS A HEALTHY CITY: HEALTH INEQUALITIES

Public Health, March 2019 Numbers have been rounded

CASTLE VALE PICTURE

LIFE AT THE BOTTOM

LIFE COURSE

9,971

Castle Vale **Population**

Birmingham 1,137,123 Est. Population

CASTLE VALE WARD IS RANKED

170th **MOST DEPRIVED**

OUT OF 7,511 WARDS NATIONALLY

MOST AFFLUENT

WARD

People who live in the most deprived 10% are

MORE LIKELY TO

People who live in the

most deprived 10% are

BE ADMITTED FOR **PREVENTABLE** CONDITIONS

> DIE **PREMATURELY**

FROM PREVENTABLE **CONDITIONS**

> **BE IN CONTACT** WITH MENTAL **HEALTH**

> > **SERVICES**

HAVE A **LONG TERM** CONDITION **PERSONS AGED 0-15 YEARS IN CASTLE VALE**

PERSONS AGED 0-15 YEARS IN B'HAM

22.8%

PERSONS AGED 16-64 **YEARS IN CASTLE VALE**

PERSONS AGED 16-64 YEARS IN B'HAM

64.3%

CHILDHOOD OBESITY

CASTLE VALE

RECEPTION 4-5 YEARS

12.8%

YEAR 6 10-11

26.5% YEARS

UNEMPLOYMENT

CASTLE VALE

13.6%

BIRMINGHAM

11.1%

LIFE EXPECTANCY

MOST DEPRIVED **WARD**

77.8_V

CASTLE VALE

76.7_V

84.1_V 7.4

MORE LIKELY TO

128,655

CHILDREN IN BIRMINGHAM LIVE IN THE MOST **DEPRIVED 10%**

aged 0-15 years

CHILDREN IN

BIRMINGHAM LIVE IN POVERTY

PERSONS AGED 65+ YEARS IN **CASTLE VALE**

PERSONS AGED 65+ YEARS IN B'HAM


12.9%

LONE PENSIONERS

CASTLE VALE

14.5%

BIRMINGHAM



BIRMINGHAM ERDINGTON



WORKING TOWARDS A HEALTHY CITY: HEALTH INEQUALITIES

Public Health, March 2019 Numbers have been rounded

ERDINGTON PICTURE

18,603

Birmingham

MOST DEPRIVED

WARD

77.8_V

0.4

ERDINGTON WARD IS RANKED

MOST AFFLUENT

WARD

84.1_V

5.9

598th **Erdington Population MOST DEPRIVED**

1,137,123 OUT OF 7,511 WARDS Est. Population NATIONALLY

LIFE EXPECTANCY

ERDINGTON

LIFE AT THE BOTTOM

People who live in the BE ADMITTED FOR most deprived 10% are **PREVENTABLE CONDITIONS**

PREMATURELY FROM PREVENTABLE

MORE LIKELY TO **CONDITIONS**

LIFE COURSE

PERSONS AGED 0-15 YEARS IN **ERDINGTON**

PERSONS AGED 0-15 YEARS IN B'HAM

22.8%

PERSONS AGED 16-64 YEARS IN ERDINGTON

PERSONS AGED 16-64 YEARS IN B'HAM

64.3%

CHILDHOOD OBESITY

ERDINGTON RECEPTION

4-5 YEARS

9.0%

YEAR 6 10-11

YEARS 21.5%

People who live in the most deprived 10% are

MORE LIKELY TO

BE IN CONTACT WITH MENTAL **HEALTH**

SERVICES

DIE

HAVE A **LONG TERM CONDITION**

UNEMPLOYMENT


ERDINGTON

9.4%

BIRMINGHAM

11.1%

78.2_V



128,655

CHILDREN IN BIRMINGHAM LIVE IN THE MOST **DEPRIVED 10%**

aged 0-15 years

CHILDREN IN

BIRMINGHAM LIVE IN POVERTY

PERSONS AGED 65+ YEARS IN **ERDINGTON**

PERSONS AGED 65+ YEARS IN B'HAM

12.9%

LONE PENSIONERS

ERDINGTON

14.6%

BIRMINGHAM

BIRMINGHAM GRAVELLY HILL



WORKING TOWARDS A HEALTHY CITY: HEALTH INEQUALITIES

Public Health, March 2019 Numbers have been rounded

GRAVELLY HILL PICTURE

GRAVELLY HILL

126th **Gravelly Hill Population**

Birmingham

9,875

1.137.123 Est. Population WARD IS RANKED

MOST

DEPRIVED

OUT OF 7,511 WARDS NATIONALLY

LIFE AT THE BOTTOM

People who live in the most deprived 10% are



MORE LIKELY TO

BE ADMITTED FOR **PREVENTABLE CONDITIONS**

DIE **PREMATURELY**

FROM PREVENTABLE **CONDITIONS**

LIFE COURSE

PERSONS AGED 0-15 YEARS IN **GRAVELLY HILL**

PERSONS AGED 0-15 YEARS IN B'HAM

22.8%

CHILDHOOD OBESITY

GRAVELLY HILL RECEPTION 4-5 YEARS

11.3%

YEAR 6 10-11 **YEARS**

30.9%

LIFE EXPECTANCY

MOST DEPRIVED **WARD**

77.8_V

GRAVELLY HILL 76.1_v

MOST AFFLUENT WARD

84.1_V

8.0

People who live in the most deprived 10% are

MORE LIKELY TO

BE IN CONTACT WITH MENTAL **HEALTH**

> HAVE A **LONG TERM** CONDITION

SERVICES

PERSONS AGED 16-64 YEARS IN GRAVELLY HILL

PERSONS AGED 16-64 YEARS IN B'HAM

64.3%

UNEMPLOYMENT

GRAVELLY HILL

13.8%

BIRMINGHAM

11.1%

TENURE

GRAVELLY HILL BIRMINGHAM OWNER/ 56.1 47.5 **OCCUPIED** 27.0% 17.9% PRIVATELY RENTED

128,655

CHILDREN IN BIRMINGHAM LIVE IN THE MOST **DEPRIVED 10%**

aged 0-15 years

CHILDREN IN

BIRMINGHAM LIVE IN POVERTY

PERSONS AGED 65+ YEARS IN **GRAVELLY HILL**

PERSONS AGED 65+ YEARS IN B'HAM

12.9%

LONE PENSIONERS

GRAVELLY HILL

9.8%

BIRMINGHAM

BIRMINGHAM KINGSTANDING



WORKING TOWARDS A HEALTHY CITY: HEALTH INEQUALITIES

Public Health, March 2019 Numbers have been rounded

KINGSTANDING PICTURE

LIFE AT THE BOTTOM

LIFE COURSE

20,880 Kingstanding Population

Birmingham

1,137,123 Est. Population

KINGSTANDING WARD IS RANKED

158th MOST DEPRIVED

OUT OF 7,511 WARDS NATIONALLY People who live in the most deprived 10% are

3x

MORE LIKELY TO

People who live in the

most deprived 10% are

BE ADMITTED FOR

PREVENTABLE

CONDITIONS

DIE PREMATURELY

FROM PREVENTABLE CONDITIONS

BE IN CONTACT
WITH MENTAL
HEALTH

SERVICES

HAVE A
LONG TERM
CONDITION

PERSONS AGED 0-15
YEARS IN
KINGSTANDING

24.8%

PERSONS AGED 0-15 YEARS IN B'HAM

22.8%

PERSONS AGED 16-64 YEARS IN KINGSTANDING

61.7%

PERSONS AGED 16-64 YEARS IN B'HAM

64.3%

CHILDHOOD OBESITY

KINGSTANDING

 $12.3_{\%}^{
m RECEPTION}$

 $25.2^{\text{YEAR 6 10-11}}_{\text{YEARS}}$

UNEMPLOYMENT

KINGSTANDING

13.9%

BIRMINGHAM

11.1%

LIFE EXPECTANCY

MOST DEPRIVED WARD

77.8y

-1.2

KINGSTANDING **76.6y**

MOST AFFLUENT WARD

84.1y

-7.5

MORE LIKELY TO

128,655

CHILDREN IN
BIRMINGHAM LIVE
IN THE MOST
DEPRIVED 10%

aged 0-15 years

1IN4
CHILDREN IN

BIRMINGHAM LIVE
IN POVERTY

PERSONS AGED 65+ YEARS IN KINGSTANDING

13.5%


PERSONS AGED 65+ YEARS IN B'HAM 12.9%

LONE PENSIONERS

KINGSTANDING

12.5%

BIRMINGHAM



BIRMINGHAM PERRY COMMON



WORKING TOWARDS A HEALTHY CITY: HEALTH INEQUALITIES

Public Health, March 2019 Numbers have been rounded

PERRY COMMON PICTURE

LIFE AT THE BOTTOM

LIFE COURSE

10,968
Perry Common
Population

Birmingham

1,137,123 Est. Population

PERRY COMMON WARD IS RANKED

417th MOST DEPRIVED

OUT OF 7,511 WARDS NATIONALLY People who live in the most deprived 10% are

3x

MORE LIKELY TO

People who live in the

most deprived 10% are

BE ADMITTED FOR

PREVENTABLE

CONDITIONS

DIE PREMATURELY

FROM PREVENTABLE CONDITIONS

BE IN CONTACT
WITH MENTAL
HEALTH

SERVICES

HAVE A
LONG TERM
CONDITION

PERSONS AGED 0-15
YEARS IN
PERRY COMMON

21.7%

PERSONS AGED 0-15 YEARS IN B'HAM

22.8%

PERSONS AGED 16-64 YEARS IN PERRY COMMON

62.1%

PERSONS AGED 16-64 YEARS IN B'HAM

64.3%

CHILDHOOD OBESITY

PERRY COMMON

9.5% RECEPTION 4-5 YEARS

10.6% YEAR 6 10-11 YEARS

UNEMPLOYMENT

PERRY COMMON

11.3%

BIRMINGHAM

11.1%

LIFE EXPECTANCY

MOST DEPRIVED WARD

77.8y

+ perry common 78.7v

MOST AFFLUENT WARD

84.1y

-5.4

MORE LIKELY TO

128,655

CHILDREN IN
BIRMINGHAM LIVE
IN THE MOST
DEPRIVED 10%

aged 0-15 years

1 IN 4

CHILDREN IN
BIRMINGHAM LIVE
IN POVERTY

PERSONS AGED 65+ YEARS IN PERRY COMMON


16.2%

PERSONS AGED 65+ YEARS IN B'HAM 12.9% LONE PENSIONERS

PERRY COMMON

16.0%

BIRMINGHAM



BIRMINGHAM PYPE HAYES

Birmingham City Council

WORKING TOWARDS A HEALTHY CITY: HEALTH INEQUALITIES

Public Health, March 2019 Numbers have been rounded

PYPE HAYES PICTURE

PYPE HAYES 10,701 WARD IS RANKED Pype Hayes

639th **MOST**

DEPRIVED

OUT OF 7,511 WARDS NATIONALLY

LIFE AT THE BOTTOM

People who live in the BE ADMITTED FOR most deprived 10% are

MORE LIKELY TO

People who live in the

most deprived 10% are

PREVENTABLE CONDITIONS

PREMATURELY

FROM PREVENTABLE **CONDITIONS**

> **BE IN CONTACT** WITH MENTAL **HEALTH**

> > **SERVICES**

DIE

HAVE A **LONG TERM**

CONDITION

LIFE COURSE

PERSONS AGED 0-15 **YEARS IN PYPE HAYES**

PERSONS AGED 0-15 YEARS IN B'HAM

22.8%

PERSONS AGED 16-64 YEARS IN PYPE HAYES

PERSONS AGED 16-64 YEARS IN B'HAM

64.3%

CHILDHOOD OBESITY

PYPE HAYES

27.9 YEAR 6 10-11

UNEMPLOYMENT

PYPE HAYES

11.1%

BIRMINGHAM

11.1%

LIFE EXPECTANCY

MOST DEPRIVED **WARD**

Population

Birmingham

1.137.123

Est. Population

77.8_V

0.8

PYPE HAYES 78.6_y

MOST AFFLUENT WARD

84.1_V

5.5

MORE LIKELY TO

128,655

CHILDREN IN BIRMINGHAM LIVE IN THE MOST **DEPRIVED 10%**

aged 0-15 years

CHILDREN IN

BIRMINGHAM LIVE IN POVERTY

PERSONS AGED 65+ YEARS IN PYPE HAYES


PERSONS AGED 65+ YEARS IN B'HAM 12.9%

LONE PENSIONERS

PYPE HAYES

13.2%

BIRMINGHAM



BIRMINGHAM STOCKLAND GREEN



WORKING TOWARDS A HEALTHY CITY: HEALTH INEQUALITIES

Public Health, March 2019 Numbers have been rounded

STOCKLAND GREEEN PICTURE

LIFE AT THE BOTTOM

LIFE COURSE

21,572

Stockland Green Population

Birmingham

1,137,123 Est. Population

STOCKLAND GREEN WARD IS RANKED

398th

MOST

DEPRIVED

OUT OF 7,511 WARDS NATIONALLY People who live in the most deprived 10% are

3x

MORE LIKELY TO

BE ADMITTED FOR

PREVENTABLE

CONDITIONS

DIE PREMATURELY

FROM PREVENTABLE CONDITIONS

PERSONS AGED 0-15 YEARS IN STOCKLAND GREEN

21.8%

PERSONS AGED 0-15 YEARS IN B'HAM

22.8%

CHILDHOOD OBESITY

STOCKLAND GREEN RECEPTION

9.6%

YEAR 6 10-11

28.9% YEARS

LIFE EXPECTANCY

MOST DEPRIVED WARD

77.8y

+ 1.0 STOCKLAND GREEN 78.8y

MOST AFFLUENT WARD

84.1_y

-5.3 People who live in the most deprived 10% are

3x

MORE LIKELY TO

BE IN CONTACT
WITH MENTAL
HEALTH
SERVICES

HAVE A
LONG TERM
CONDITION

PERSONS AGED 16-64 YEARS IN STOCKLAND GREEN

66.5%

PERSONS AGED 16-64 YEARS IN B'HAM

64.3%


UNEMPLOYMENT
STOCKLAND GREEN

12.1%

BIRMINGHAM

11.1%

STOCKLAND TENURE



128,655

CHILDREN IN
BIRMINGHAM LIVE
IN THE MOST
DEPRIVED 10%

aged 0-15 years

1 IN 4 CHILDREN IN

BIRMINGHAM LIVE
IN POVERTY



PERSONS AGED 65+ YEARS IN STOCKLAND GREEN

11.7%

PERSONS AGED 65+ YEARS IN B'HAM 12.9%

LONE PENSIONERS

STOCKLAND GREEN

11.3%

BIRMINGHAM